Merry Elementary School

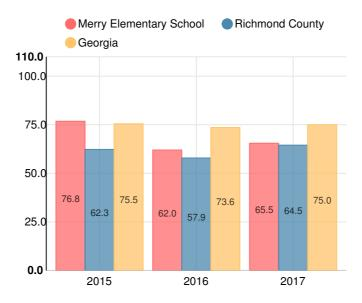


- Grades: K-5
- Enrollment: 302 students

Performance Snapshot

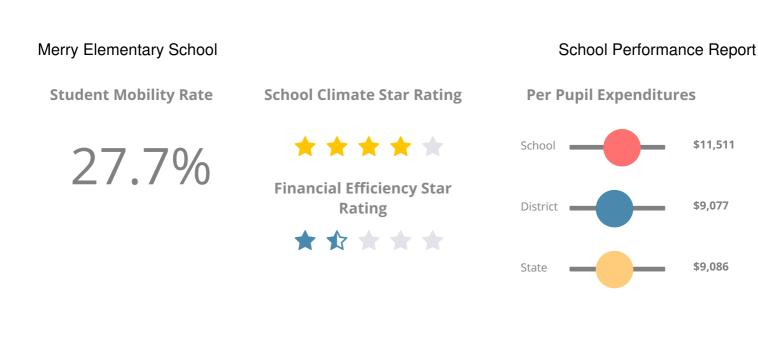
- Merry Elementary School's overall performance is higher than 25% of schools in the state and is similar to its district.
- Its students' academic growth is higher than 60% of schools in the state and higher than its district.
- **31.7% of its 3rd grade students are** reading at or above the grade level target.
- Merry Elementary School is Beating the Odds, meaning that it performs better than similar schools.

School Wide

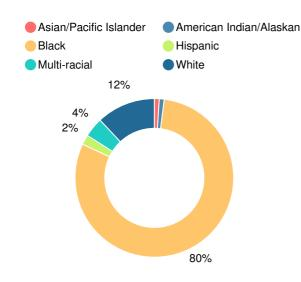


CCRPI Single Score

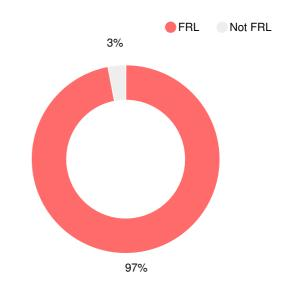




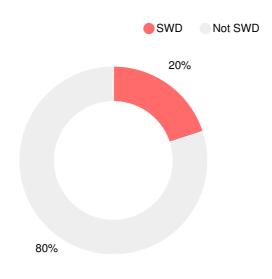
Race/Ethnicity



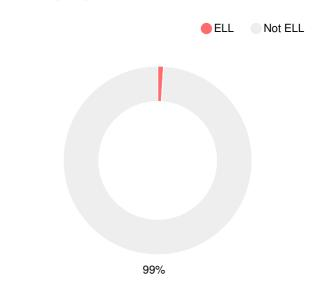
Free/Reduced-Price Lunch (FRL)







English Language Learners (ELL)





Elementary

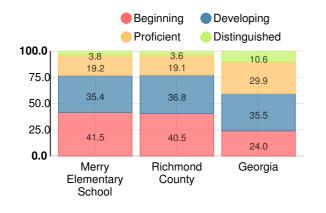
CCRPI Score

Merry Elementary School

Indicator	2017
Achievement	23.1
Progress	35.4
Gap	5.0
Challenge	2.0
CCRPI Score	65.5

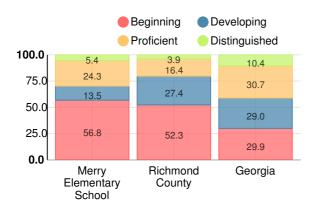
English

Percent of students scoring in each performance level on 2017 Georgia Milestones for elementary grades



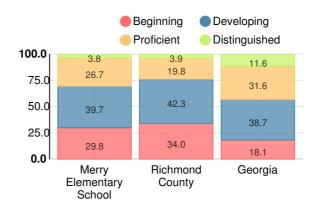
Science

Percent of students scoring in each performance level on 2017 Georgia Milestones for elementary grades



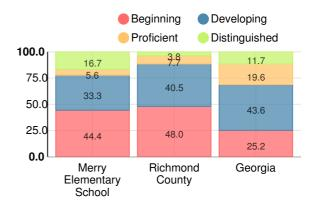
Mathematics

Percent of students scoring in each performance level on 2017 Georgia Milestones for elementary grades



Social Studies

Percent of students scoring in each performance level on 2017 Georgia Milestones for elementary grades

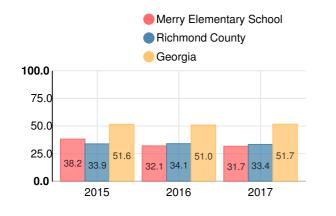




Merry Elementary School

Reading at or above the Grade Level Target (3rd Grade)

Percent of students in grade 3 achieving Lexile measure equal to or greater than 650



Reading at or above the Grade Level Target (5th Grade)

Percent of students in grade 5 achieving Lexile measure equal to or greater than 850

