Blythe Elementary School

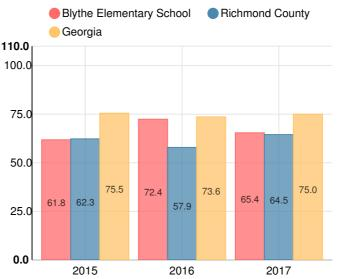


Enrollment: 278 students

Performance Snapshot

- Blythe Elementary School's overall performance is higher than 25% of schools in the state and is similar to its district.
- Its students' academic growth is higher than 28% of schools in the state and lower than its district.
- **51.4% of its 3rd grade students are** reading at or above the grade level target.

School Wide



CCRPI Single Score

Student Mobility Rate

School Climate Star Rating

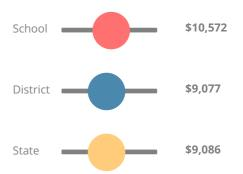
23.1%



Financial Efficiency Star Rating

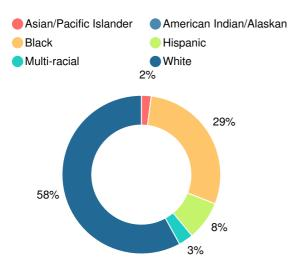


Per Pupil Expenditures



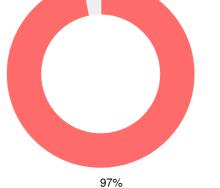


Race/Ethnicity

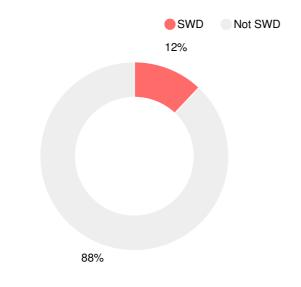


Free/Reduced-Price Lunch (FRL)

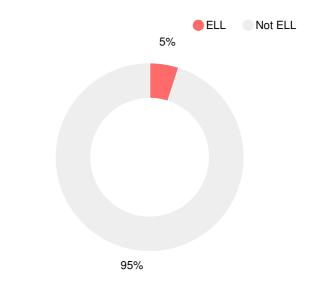
FRL Not FRL
3%



Students with Disability (SWD)



English Language Learners (ELL)





Elementary

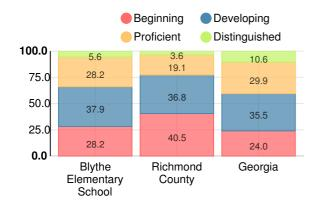
CCRPI Score

Blythe Elementary School

Indicator	2017
Achievement	26.6
Progress	31.6
Gap	5.0
Challenge	2.2
CCRPI Score	65.4

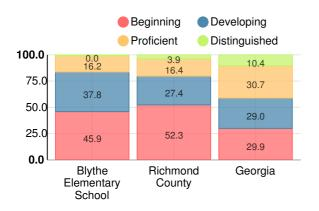
English

Percent of students scoring in each performance level on 2017 Georgia Milestones for elementary grades



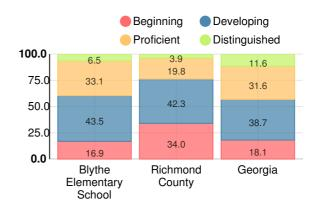
Science

Percent of students scoring in each performance level on 2017 Georgia Milestones for elementary grades



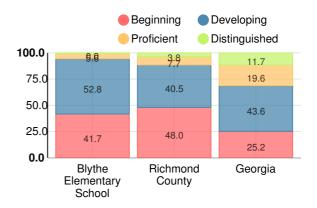
Mathematics

Percent of students scoring in each performance level on 2017 Georgia Milestones for elementary grades



Social Studies

Percent of students scoring in each performance level on 2017 Georgia Milestones for elementary grades

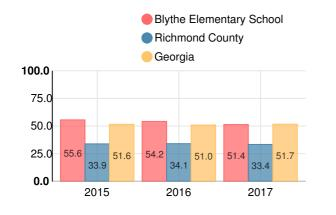




Blythe Elementary School

Reading at or above the Grade Level Target (3rd Grade)

Percent of students in grade 3 achieving Lexile measure equal to or greater than 650



Reading at or above the Grade Level Target (5th Grade)

Percent of students in grade 5 achieving Lexile measure equal to or greater than 850

