Walker Traditional Elementary School

Q

1301 Wrightsboro Rd, Augusta, GA 30901



(706)823-6950



Grades: K-8



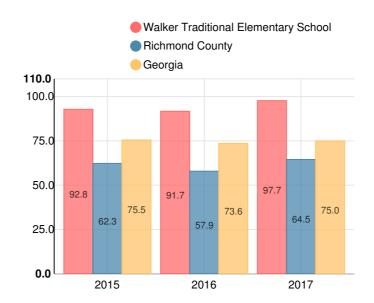
Enrollment: 818 students

Performance Snapshot

- Walker Traditional Elementary School's overall performance is higher than 97% of schools in the state and is higher than its district.
- Its elementary students' academic growth is higher than 78%
 of elementary schools in the state and higher than its
 district.
- Its middle school students' academic growth is higher than
 16% of middle schools in the state and lower than its district.
- **85.3% of its 3rd grade students are** reading at or above the grade level target.
- 90.7% of its 8th grade students are reading at or above the grade level target.
- Walker Traditional Elementary School is Beating the Odds, meaning that it performs better than similar schools.

School Wide

CCRPI Single Score





Student Mobility Rate

3.2%

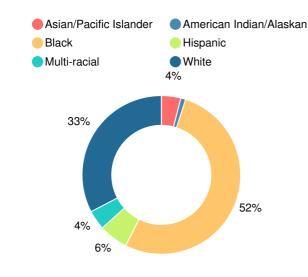
School Climate Star Rating



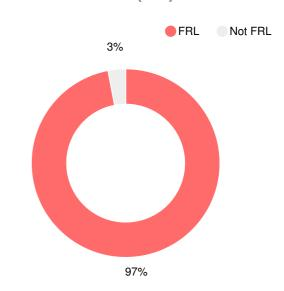
Per Pupil Expenditures



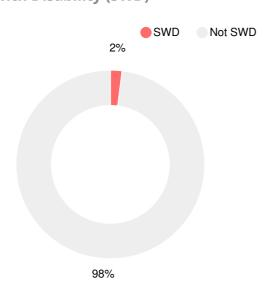
Race/Ethnicity



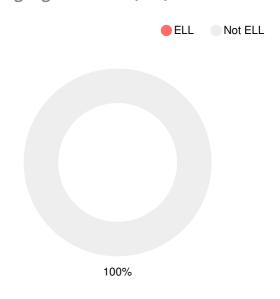
Free/Reduced-Price Lunch (FRL)



Students with Disability (SWD)



English Language Learners (ELL)



Elementary

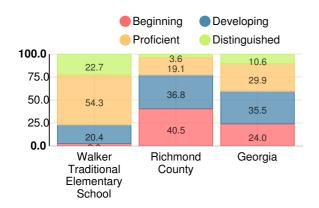
CCRPI Score

Walker Traditional Elementary School

Indicator	2017
Achievement	44.8
Progress	37.4
Gap	10.0
Challenge	10.0
CCRPI Score	102.2

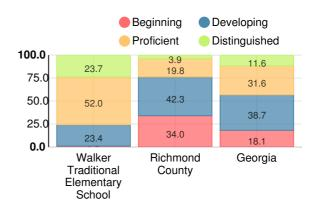
English

Percent of students scoring in each performance level on 2017 Georgia Milestones for elementary grades



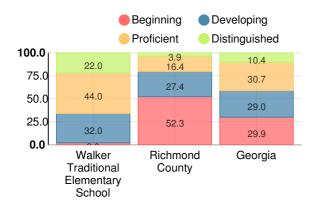
Mathematics

Percent of students scoring in each performance level on 2017 Georgia Milestones for elementary grades



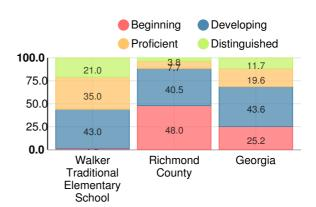
Science

Percent of students scoring in each performance level on 2017 Georgia Milestones for elementary grades



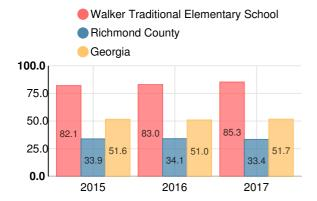
Social Studies

Percent of students scoring in each performance level on 2017 Georgia Milestones for elementary grades



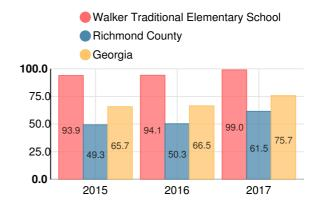
Reading at or above the Grade Level Target (3rd Grade)

Percent of students in grade 3 achieving Lexile measure equal to or greater than 650



Reading at or above the Grade Level Target (5th Grade)

Percent of students in grade 5 achieving Lexile measure equal to or greater than $850\,$



Middle School

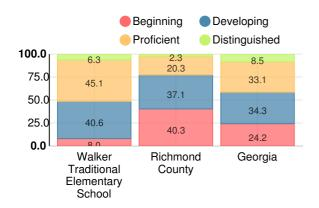
CCRPI Score

Walker Traditional Elementary School

Indicator	2017
Achievement	37.0
Progress	30.8
Gap	8.3
Challenge	10.0
CCRPI Score	86.1

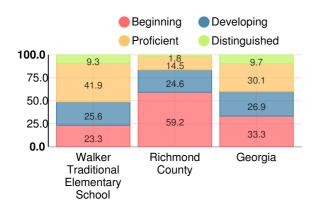
English

Percent of students scoring in each performance level on 2017 Georgia Milestones for middle school grades



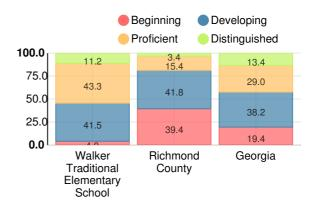
Science

Percent of students scoring in each performance level on 2017 Georgia Milestones for middle school grades



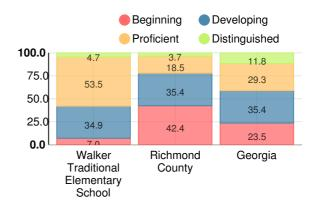
Mathematics

Percent of students scoring in each performance level on 2017 Georgia Milestones for middle school grades



Social Studies

Percent of students scoring in each performance level on 2017 Georgia Milestones for middle school grades



Reading at or above the Grade Level Target (8th Grade)

Percent of students in grade 8 achieving Lexile measure greater than 1050

