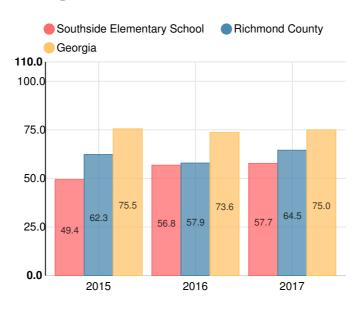
Southside Elementary School



Performance Snapshot

- Southside Elementary School's overall performance is higher than 10% of schools in the state and is lower than its district.
- Its students' academic growth is higher than 33% of schools in the state and similar to its district.
- 21.2% of its 3rd grade students are reading at or above the grade level target.

School Wide



CCRPI Single Score

Student Mobility Rate



School Climate Star Rating

 $\star \star \star \star \star$

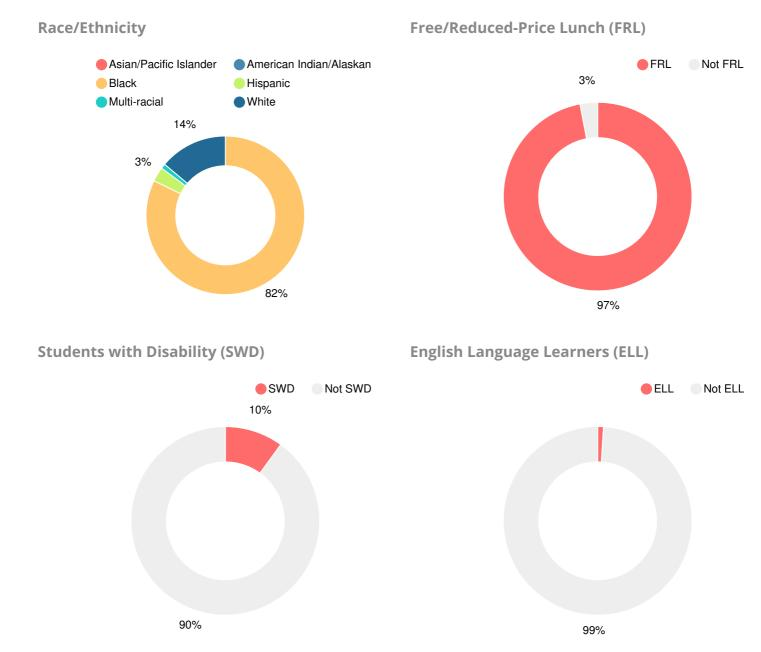
Financial Efficiency Star Rating



Per Pupil Expenditures









Elementary

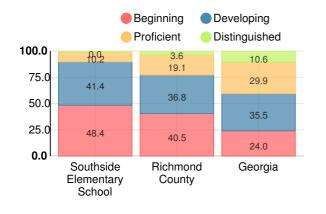
CCRPI Score

Southside Elementary School

Indicator	2017
Achievement	19.3
Progress	32.4
Gap	5.0
Challenge	1.0
CCRPI Score	57.7

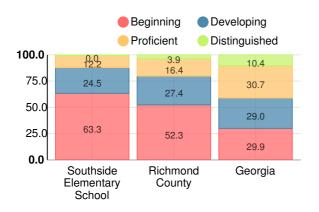
English

Percent of students scoring in each performance level on 2017 Georgia Milestones for elementary grades



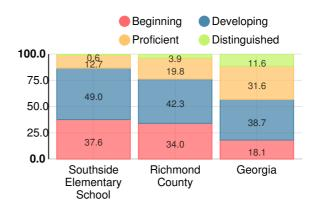
Science

Percent of students scoring in each performance level on 2017 Georgia Milestones for elementary grades



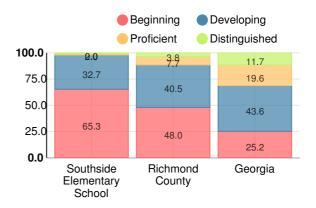
Mathematics

Percent of students scoring in each performance level on 2017 Georgia Milestones for elementary grades



Social Studies

Percent of students scoring in each performance level on 2017 Georgia Milestones for elementary grades

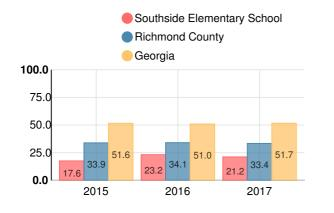




Southside Elementary School

Reading at or above the Grade Level Target (3rd Grade)

Percent of students in grade 3 achieving Lexile measure equal to or greater than 650



Reading at or above the Grade Level Target (5th Grade)

Percent of students in grade 5 achieving Lexile measure equal to or greater than 850

