Q

864 Broad Street, Augusta, GA 30901



(706)826-1000



Enrollment: 29853 students

#### **Performance Snapshot**

- Richmond County's overall performance is higher than 14% of districts.
- Its elementary students' academic growth is higher than 47% of districts.
- Its middle school students' academic growth is higher than 26% of districts.
- Its high school students' academic growth is higher than 44% of districts.
- 33.4% of its 3rd grade students are reading at or above the grade level target.
- 56.7% of its 8th grade students are reading at or above the grade level target.
- Its four-year graduation rate is 78.5%, which is higher than 12% of districts.
- 47.4% of graduates are college ready.

## District Wide

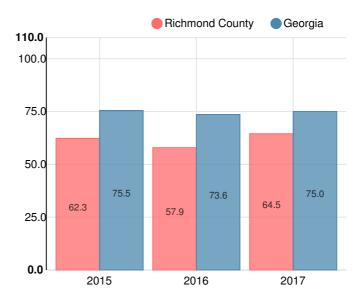
# D

64.5

Year	Richmond County
2017	D
2016	F
2015	D

<b>Grade conversion</b>	
Α	90 - 100
В	80 - 89.9
C	70 - 79.9
D	60 - 69.9
F	0 - 59 9

#### **CCRPI Single Score**





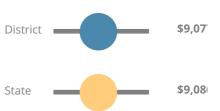
**Student Mobility Rate** 

29.7%

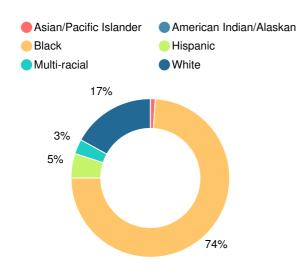
Financial Efficiency Star Rating



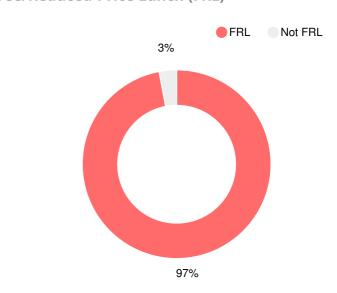
#### **Per Pupil Expenditures**



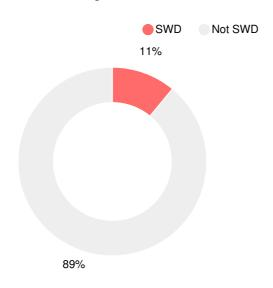
#### Race/Ethnicity



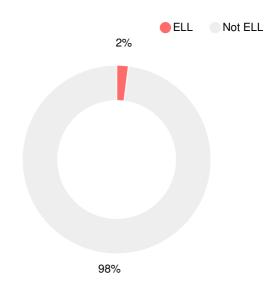
#### Free/Reduced-Price Lunch (FRL)



#### Students with Disability (SWD)



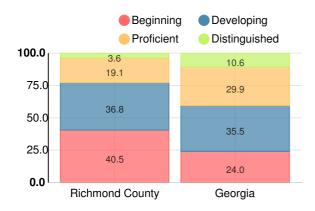
#### **English Language Learners (ELL)**



## Elementary

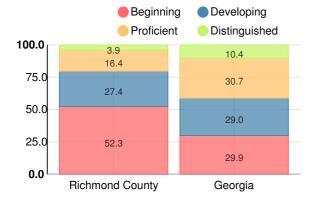
#### **English**

Percent of students scoring in each performance level on 2017 Georgia Milestones for elementary grades



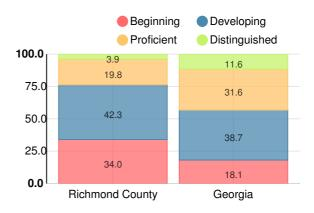
#### Science

Percent of students scoring in each performance level on 2017 Georgia Milestones for elementary grades



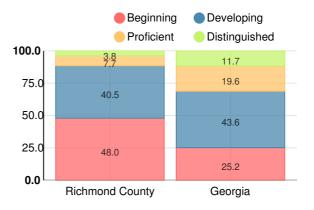
#### **Mathematics**

Percent of students scoring in each performance level on 2017 Georgia Milestones for elementary grades



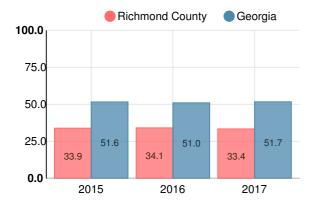
#### **Social Studies**

Percent of students scoring in each performance level on 2017 Georgia Milestones for elementary grades



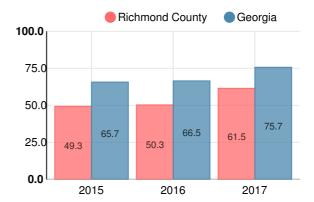
## Reading at or above the Grade Level Target (3rd Grade)

Percent of students in grade 3 achieving Lexile measure equal to or greater than 650



# Reading at or above the Grade Level Target (5th Grade)

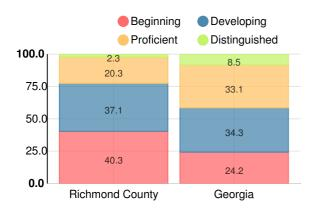
Percent of students in grade 5 achieving Lexile measure equal to or greater than  $850\,$ 



#### Middle School

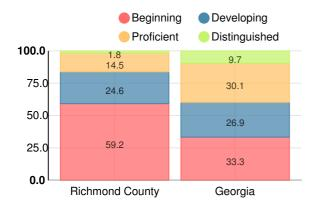
#### **English**

Percent of students scoring in each performance level on 2017 Georgia Milestones for middle school grades



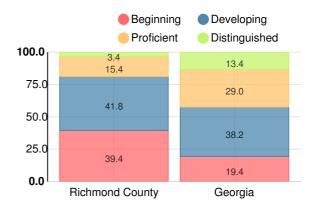
#### Science

Percent of students scoring in each performance level on 2017 Georgia Milestones for middle school grades



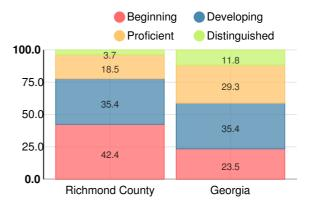
#### **Mathematics**

Percent of students scoring in each performance level on 2017 Georgia Milestones for middle school grades



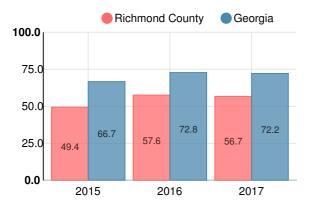
#### **Social Studies**

Percent of students scoring in each performance level on 2017 Georgia Milestones for middle school grades



# Reading at or above the Grade Level Target (8th Grade)

Percent of students in grade 8 achieving Lexile measure greater than 1050

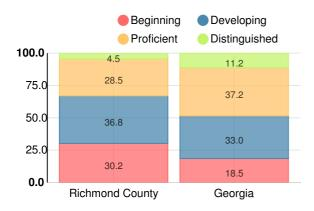




## High School

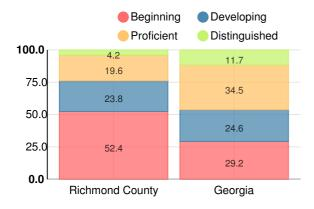
#### **American Literature & Composition**

Percent of students scoring in each performance level on 2017 Georgia Milestones



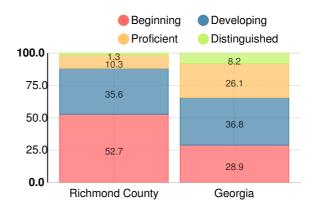
#### **Biology**

Percent of students scoring in each performance level on 2017 Georgia Milestones



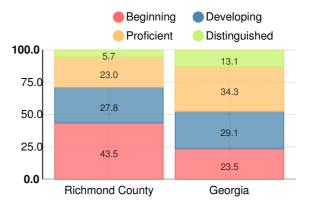
#### Coordinate Algebra/Algebra I

Percent of students scoring in each performance level on 2017 Georgia Milestones



#### **US History**

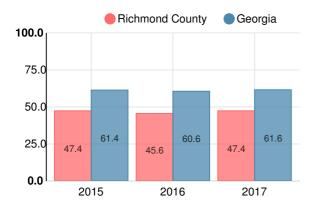
Percent of students scoring in each performance level on 2017 Georgia Milestones



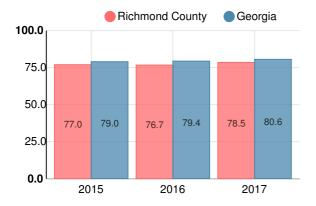
#### Schools/District Performance Report

#### **College Readiness**

Percent of high school graduates who are college ready

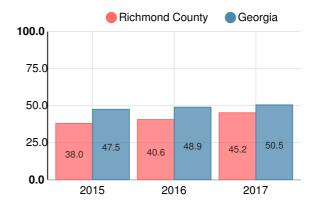


#### **Four-Year Graduation Rate**



#### **Accelerated Course Taking**

Percent of high school graduates earning high school credit for accelerated enrollment



#### **College Enrollment Rate**

