School Council

RICHMOND HILL

December 9, 2021

3.00

Meeting Norms

- Begin and end on time
- •Keep an open mind
- Respect everyone's opinions
- •Stay on task



Approval of Meeting Minutes September 30, 2021



RH K~8 Why...

Igniting Purpose Enriching Minds Developing Character Building Community





Richmond Hill K-8 School Council Bylaws 2021-2022

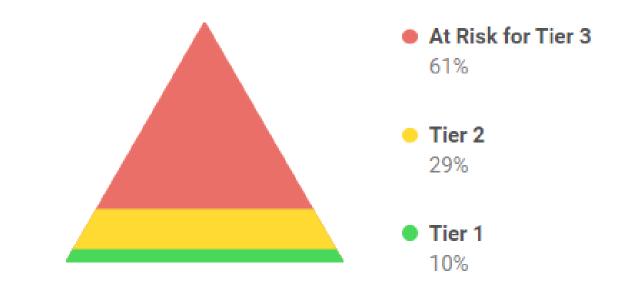
Article I Richmond Hill K-8 School Council

A school council has been established at **Richmond Hill K-8** and organized under the authority of State law. (O.C.G.A. 20-2-85-20-2-86). Hereinafter the **Richmond Hill K-8 School** Council shall be referred to as the School Council or the Council.

Fall 2021 - Reading

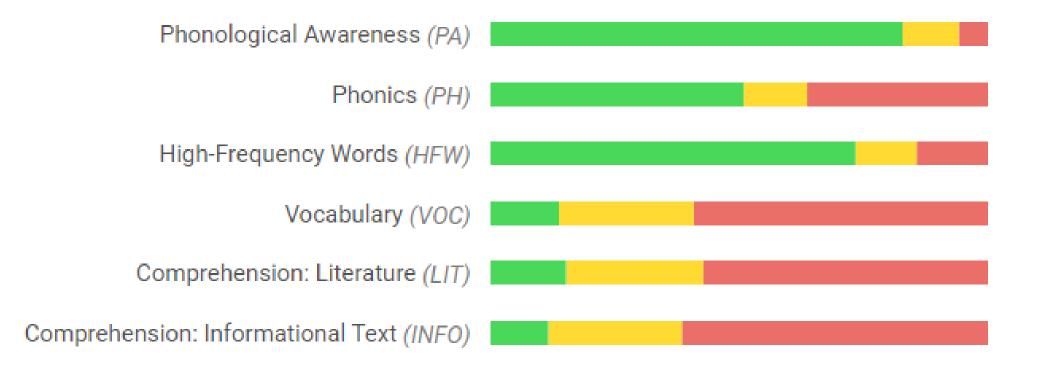
Students Assessed/Total: 1,033/1,073

Overall Placement



Fall 2021 - Reading

Placement By Domain



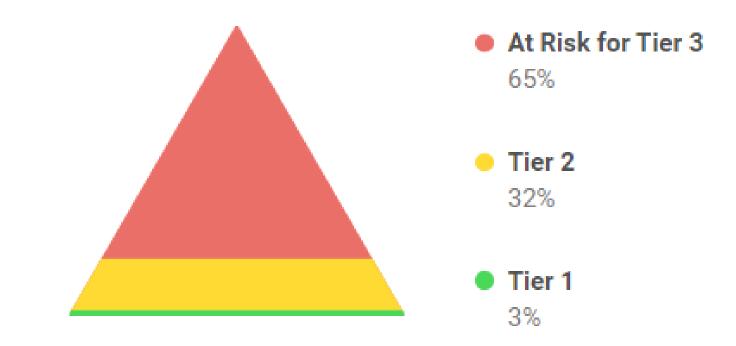
Fall 2021 - Reading



Fall 2021 - Math

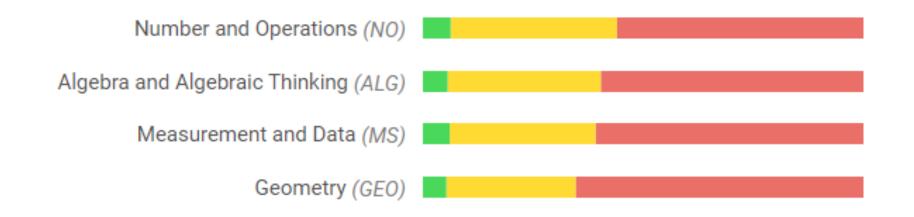
Students Assessed/Total: 1,033/1,073

Overall Placement

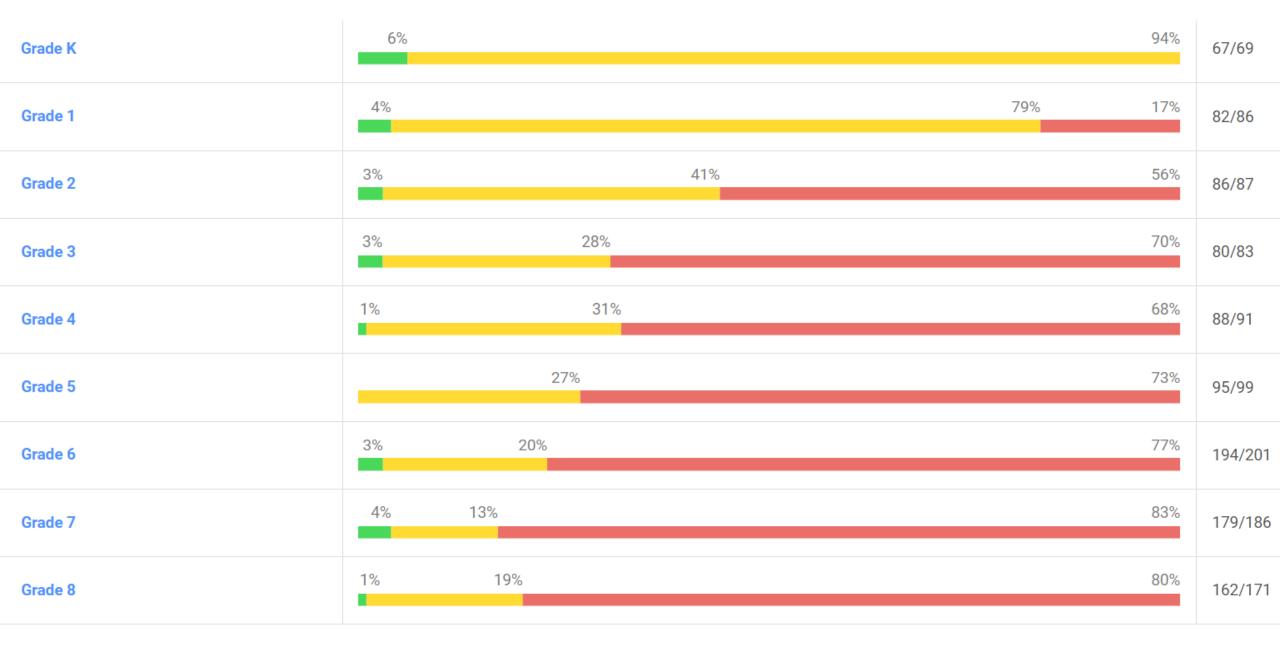


Fall 2021 - Math

Placement By Domain

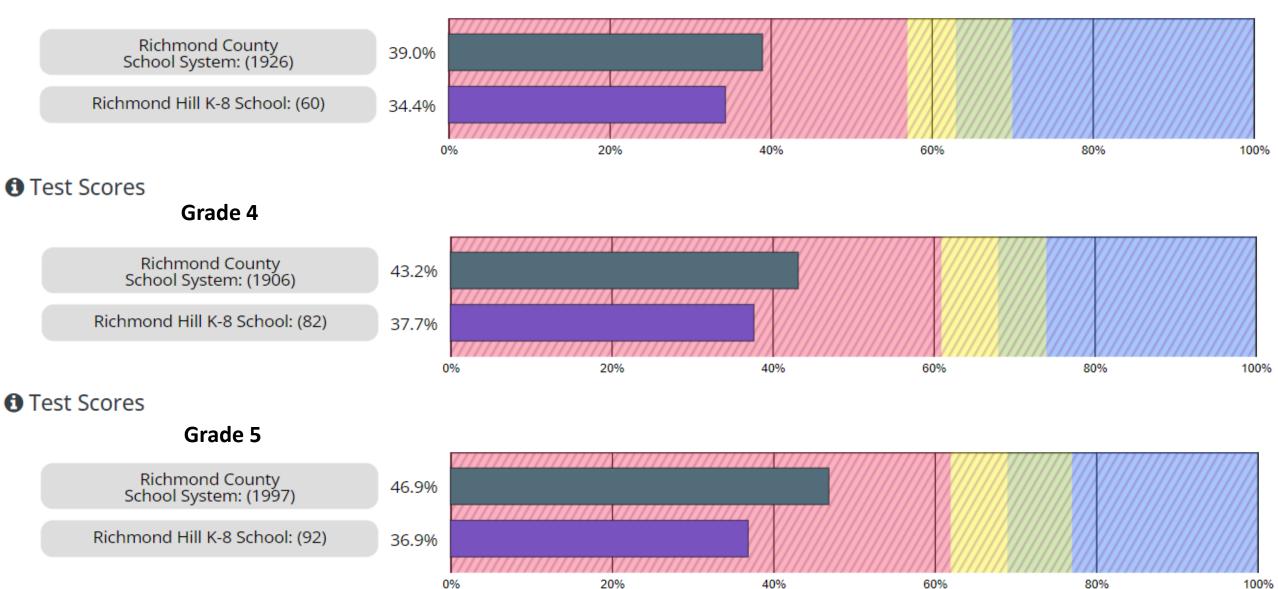


Fall 2021 - Math



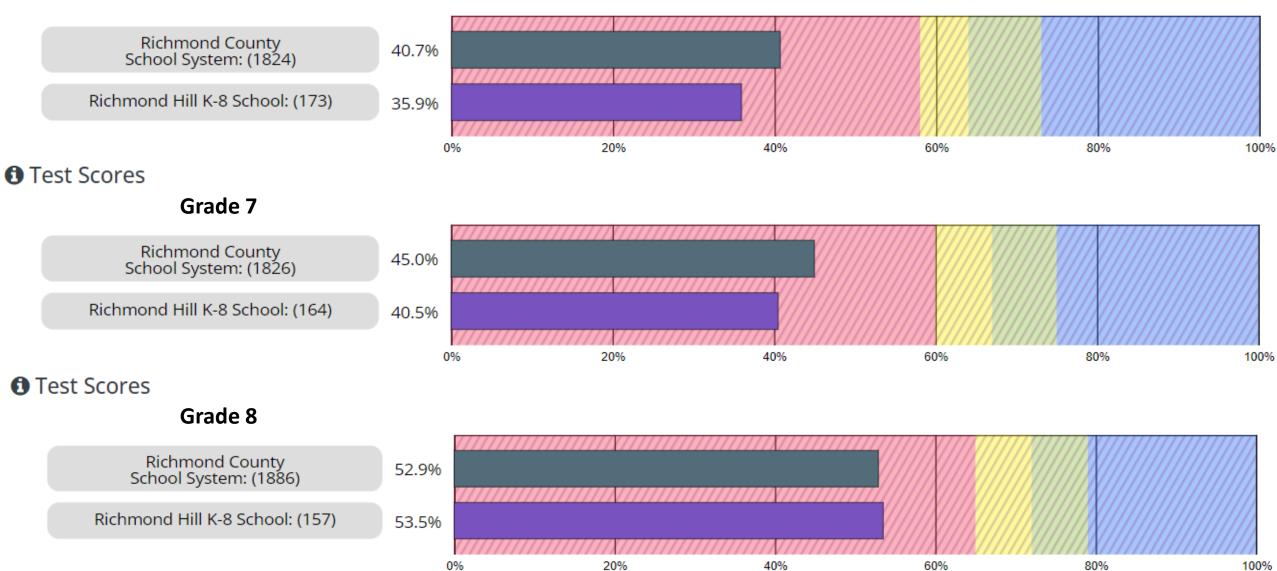
CMA 1 - ELA

Test Scores



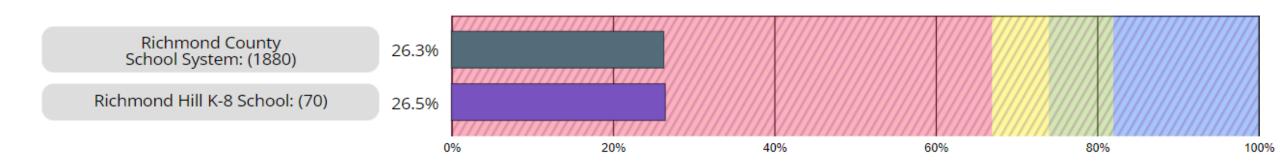
CMA 1 - ELA

Test Scores



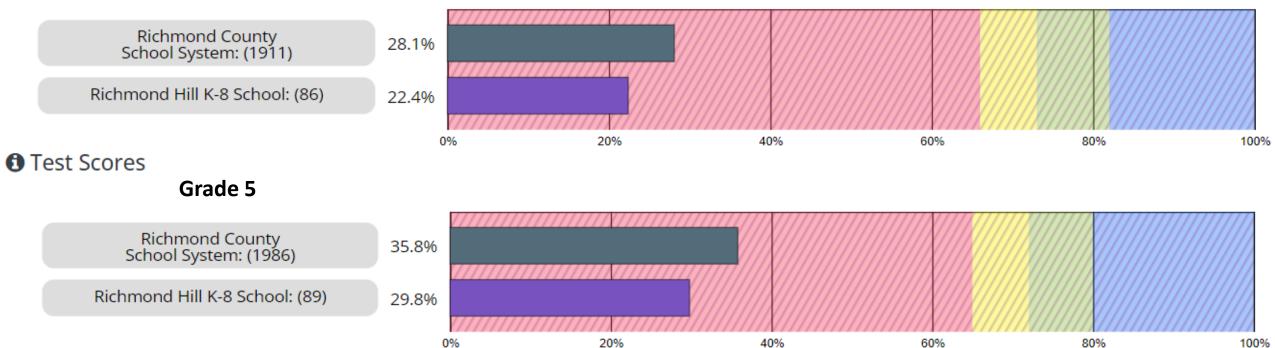
CMA 1 – Math

Test Scores



Test Scores

Grade 4



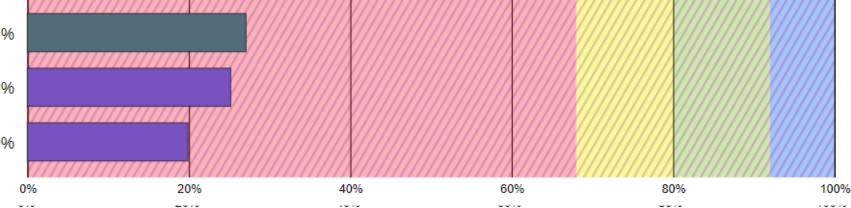
CMA 1 - Math

Test Scores

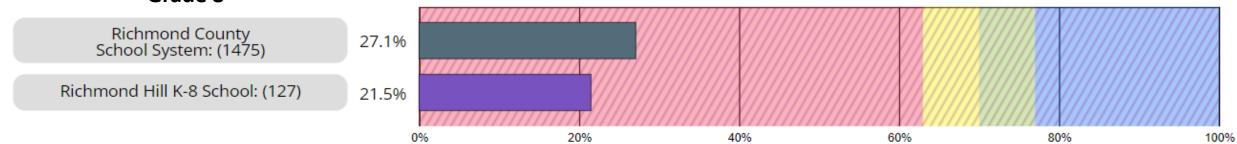
Grade 6



Richmond County School System: (1872)	27.19
Hephzibah High School: (248)	25.29
Richmond Hill K-8 School: (26)	19.99

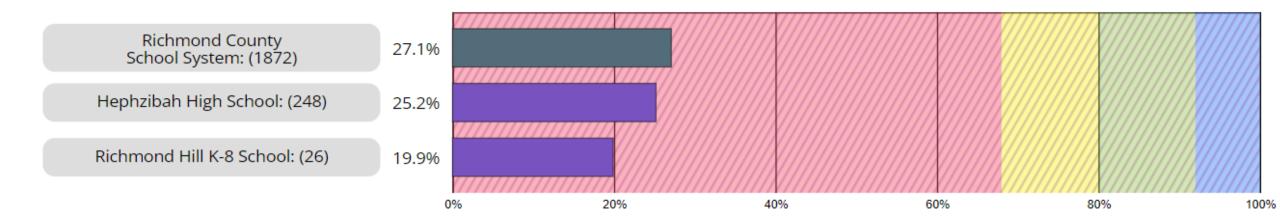


Test Scores



CMA 1 – Algebra 1

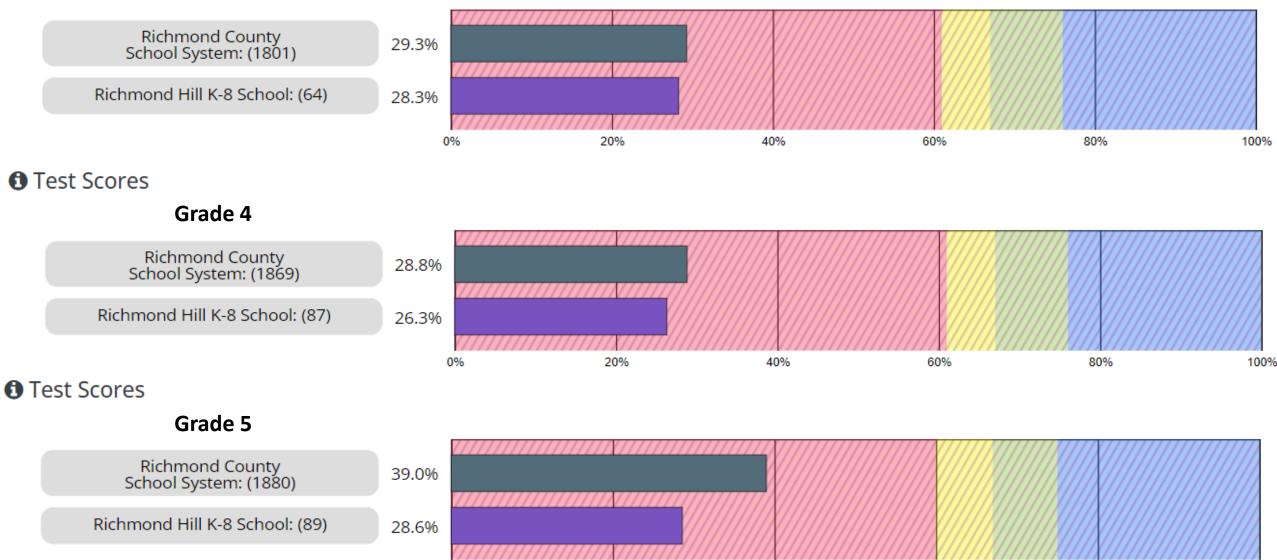
Test Scores



CMA 1 - Science

Test Scores

Grade 3



20%

40%

60%

80%

100%

0%

CMA 1 - Science

Test Scores



20%

40%

0%

80%

60%

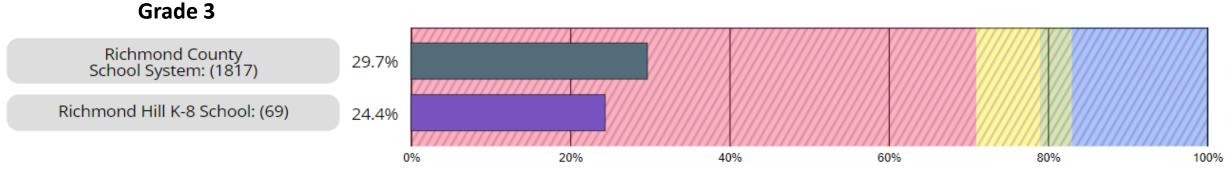
CMA 1 – Social Studies

Richmond Hill K-8 School: (89)

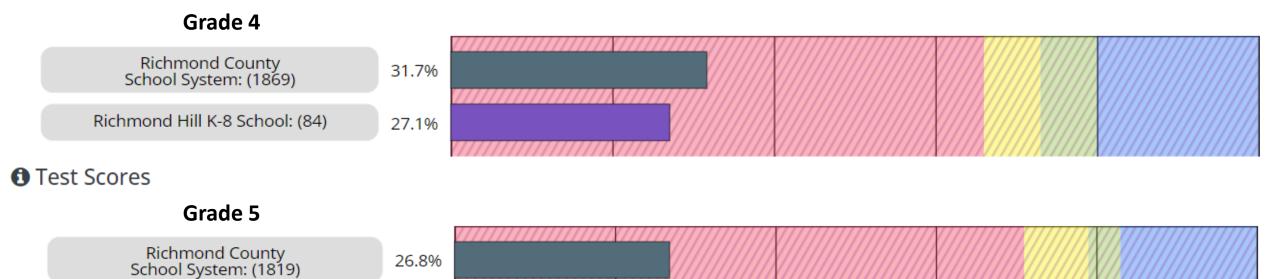
20.9%

0%

Test Scores



Test Scores



20%

40%

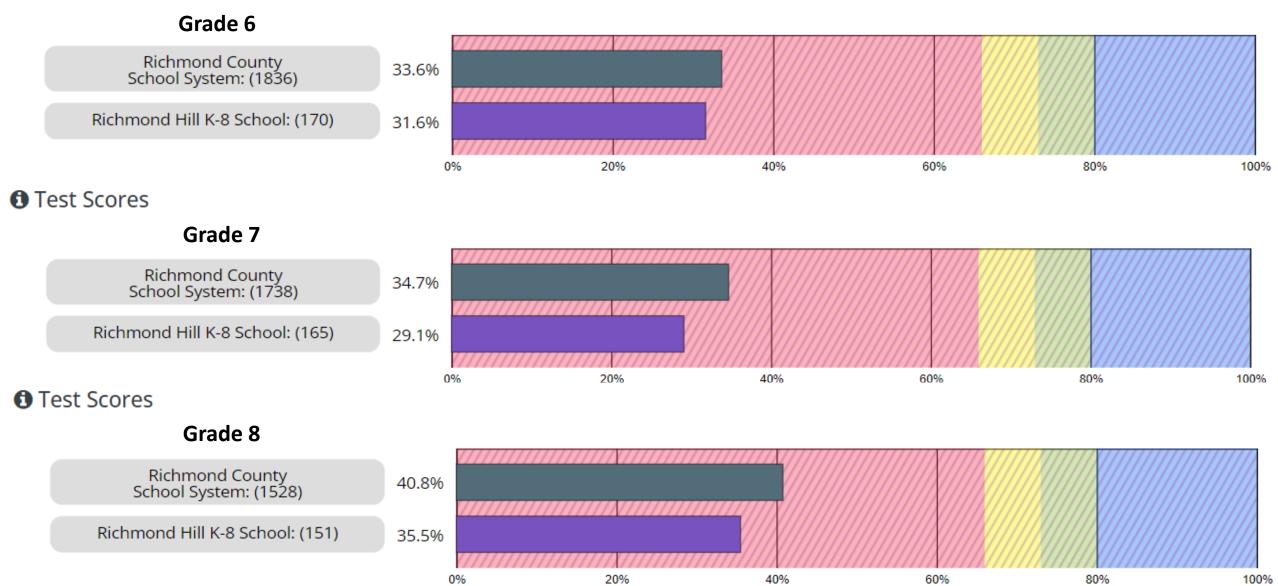
60%

100%

80%

CMA 1 – Social Studies

Test Scores



Absences

Month	<pre># of Students missed 2 or More Days (UNEXCUSED)</pre>	
August	37	
September	156	
October	188	
November	256	

	Month	# of Referrals
	August	12 (16 students)
Discipline	September	55 (76 students)
	October	76 (85 students)
	November	69 (69 students)

Self-Assessment Survey Items

Richmond Hill K-8 NCES ID: 130438004334 Augusta, Georgia

Richmond County NCES ID: 1304380

School Year		ar	Number of Responses	Date Completed		eted	
2021-22 Current Status			85 Feature		09/30/2021 Improvement Priority		
		tus					
In Place	Partial	Not	System: School-Wide	High	Medium	Low	
89 %	11 %	0 %	1. A small number (e.g. 3-5) of positively and clearly stated student expectations or rules are defined.	32 %	32 %	36 %	
79 %	20 %	1 %	2. Expected student behaviors are taught directly.	43 %	24 %	33 %	
48 %	47 %	5 %	3. Expected student behaviors are rewarded regularly.	37 %	35 %	27 %	
62 %	30 %	8 %	 Problem behaviors (failure to meet expected student behaviors) are defined clearly. 	39 %	29 %	33 %	
61 %	31 %	8 %	5. Consequences for problem behaviors are defined clearly.	49 %	25 %	26 %	
60 %	29 %	12 %	6. Distinctions between office v. classroom managed problem behaviors are clear.	39 %	29 %	31 %	
52 %	38 %	10 %	7. Options exist to allow classroom instruction to continue when problem behavior occurs.	48 %	27 %	25 %	
76 %	20 %	4 %	8. Procedures are in place to address emergency/dangerous situations.	46 %	17 %	38 %	
59 %	33 %	7 %	 A team exists for behavior support planning & problem solving. 	44 %	33 %	23 %	
73 %	27 %	0 %	10. School administrator is an active participant on the behavior support team.	44 %	28 %	28 %	
72 %	22 %	6 %	11. Data on problem behavior patterns are collected and summarized within an on-going system.	38 %	31 %	31 %	
60 %	29 %	11 %	12. Patterns of student problem behavior are reported to teams and faculty for active decision-making on a regular basis (e.g. monthly).	41 %	32 %	27 %	
64 %	30 %	6 %	13. School has formal strategies for informing families about expected student behaviors at school.	42 %	28 %	30 %	
46 %	30 %	24 %	14. Booster training activities for students are developed, modified, & conducted based on school data.	34 %	38 %	28 %	
61 %	22 %	18 %	15. School-wide behavior support team has a budget for (a)	38 %	28 %	34 %	

Richmond Hill K-8 School Improvement Plan

1. Literacy

 Increase the percentage of students reading on grade level by 20% by the end of the 2021-2022 SY as measured by i-Ready Reading Diagnostic Assessment.

Richmond Hill K-8 School Improvement Plan

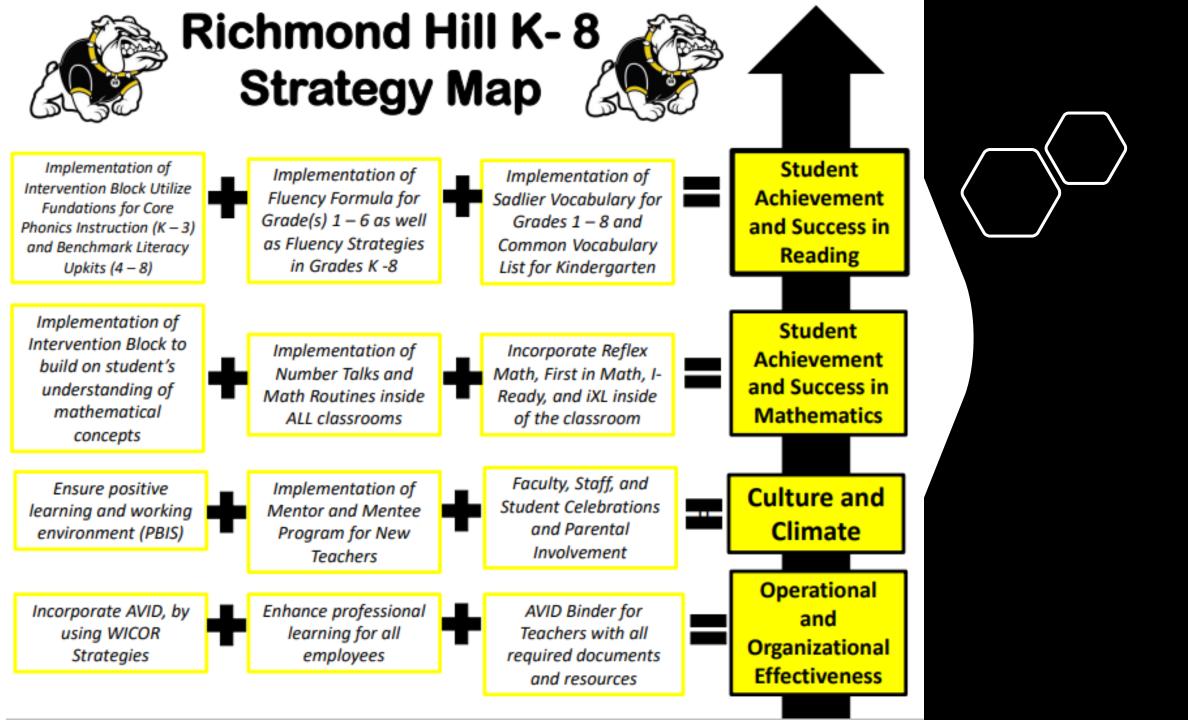
2. Numeracy

 Increase the percentage of students performing on grade level in mathematics by 15% by the end of the 2021-2022 SY as measured by i-Ready Mathematics Diagnostic Assessment.

Richmond Hill K-8 School Improvement Plan

3. Culture and Climate

 Establish an effective climate and culture by having 80% of students meet behavioral and academic benchmarks to earn admission to PBIS celebrations, reducing the number of student absences by 10%, and reducing the number of staff missing 5 or more days by 10% by the end of the 2021-2022 school year.





BETTER TOGETHER



Next Steps...

- Continue to build lasting relationships with parent/guardians in an effort to bridge the gap between home and school.
- Broaden our community partnership in effort to have a greater impact on our students as well as the community.
- Reset for 2nd Semester.



Richmond Hill K-8 School Council Meeting Dates 2021-2022

Thursday, September 30, 2021 (a) 5:15PM via Microsoft Teams

Thursday, December 9, 2021 (a) 5:15PM via Microsoft Teams

Thursday, February 10, 2022 (a) 5:15PM via Microsoft Teams

Thursday, April 28, 2022 (a) 5:15PM via Microsoft Teams

#OneTeamSharedDream

#Unity

#2Years

